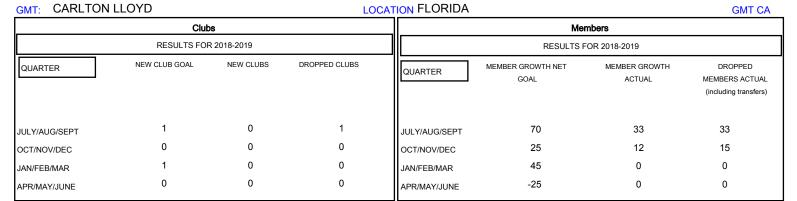
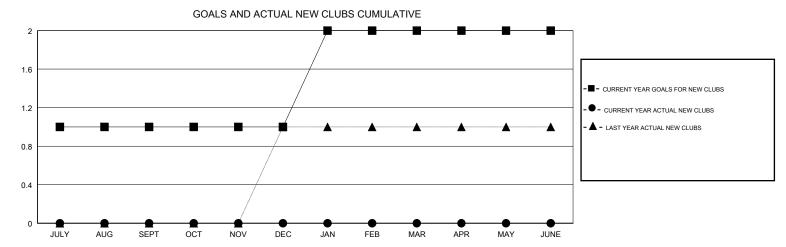


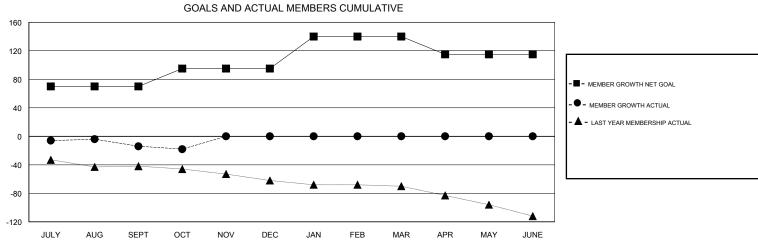
MONTHLY MEMBERSHIP PROGRESS REPORT

District 35 O

Results as of: 10/31/2018







DROPPED CLUBS: 1 DROPPED MEMBERS		17 CLUBS OF 56 ADDED 1 OR MORE NEW MEMBERS	GENDER DISTRIBUTION MALE 702 (52.74%) FEMALE 629 (47.26%) Women Percentage Fiscal Year Goal: 50%	
DECEASED	5	CLICK HERE FOR CUMULATIVE MEMBERSHIP DATA	TOTAL FAMILY UNIT MEMBERS	416
CLUB CANCELLED	0		FAMILY MEMBERS PAYING HALF 2	216
OTHER	43		DUES	
TOTAL	48			